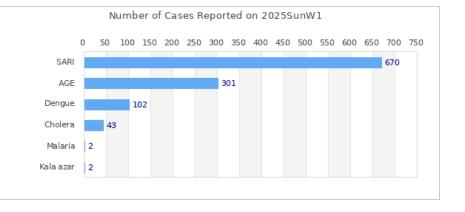


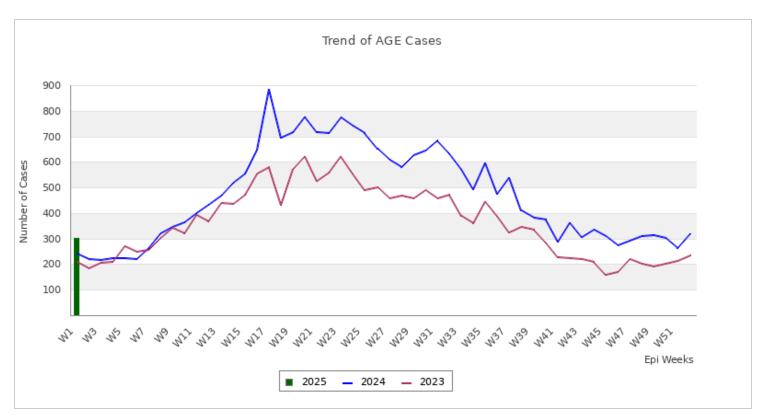
Highlights

Among the reported diseases, **SARI** is the leading cause of morbidity in Week 1 with **670 (probable/suspect/confirm)** reported cases.

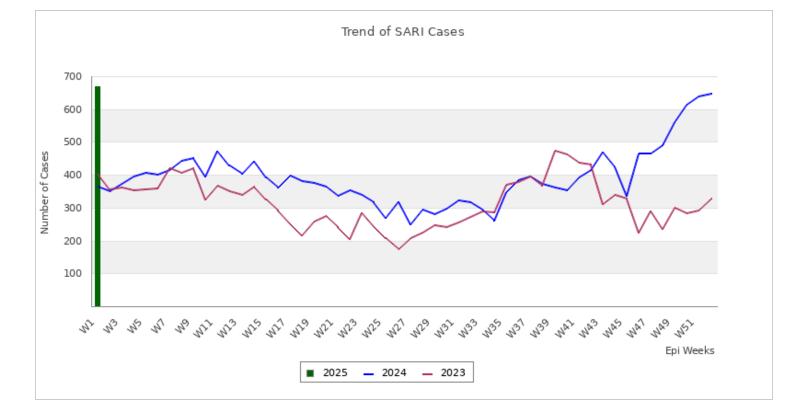
Overall reporting rate of Week 1 is **97.0%** with 130 out of 134 sentinel sites reporting to EWARS.



This bulletin includes data since January 2022 till date, including comparison of the same period last two year. In May 2019, 36 new sentinel sites (including public hospitals, private hospitals, and medical colleges) were added and was gradually oriented and started reporting. Recently, in November 2024, 17 reporting sites selected from all the provices of Nepal were upgraded to sentinel sites, thus the number of sentinel sites are increasing. The current number of sentinel sites is 134.



Trend of Outbreak Prone Diseases/Syndromes



Comparative Analysis by Disease/Syndrome (Week 1, 2025)

Disease (Probable/Suspect/Confirm)	Week 53, 2024 (Previous Week)	Week 1, 2025 (This Week)	Change i No. of Cases	n	Week 1, 2024 (Last Year Same Week)
AGE	0	301	301	•	240
SARI	0	670	670	•	363
Cholera	0	43	43	•	0
Malaria	0	2	2	•	0
Dengue	0	102	102	•	57
Kala azar	0	2	2	•	3
Scrub Typhus	0	87	87	•	43
Enteric Fever	0	60	60	•	45
Influenza Like Illness	0	333	333	•	96
■ Increase in number of cases	Decrease in number of cases		No change ir	mber of cases	

Summary Observation

Most of the **AGE** cases were reported from KATHMANDU (22 cases), BHAKTAPUR (20 cases), RUPANDEHI (15 cases), PARSA (15 cases) and RUKUM EAST (12 cases).

Most of the **SARI** cases were reported from KATHMANDU (66 cases), RUPANDEHI (48 cases), SUNSARI (48 cases), MORANG (37 cases) and KAILALI (28 cases).

Most of the **Cholera** cases were reported from BHAKTAPUR (16 cases), PARBAT (10 cases), ACHHAM (4 cases), KASKI (3 cases) and BHOJPUR (3 cases).

Malaria case(s) were reported from TANAHU (1 case) and KASKI (1 case).

Most of the **Dengue** cases were reported from JHAPA (23 cases), KASKI (14 cases), KATHMANDU (12 cases), KANCHANPUR (5 cases) and BHAKTAPUR (4 cases).

Kala azar case(s) were reported from ARGHAKHANCHI (1 case) and MORANG (1 case).

Most of the **Scrub Typhus** cases were reported from DADELDHURA (11 cases), BARDIYA (8 cases), DANG (7 cases), KHOTANG (6 cases) and LAMJUNG (5 cases).

Most of the **Enteric Fever** cases were reported from DADELDHURA (9 cases), PARSA (6 cases), MAHOTTARI (6 cases), SUNSARI (5 cases) and OKHALDHUNGA (3 cases).

Most of the **Influenza Like Illness** cases were reported from KAILALI (127 cases), BAITADI (51 cases), ACHHAM (35 cases), KANCHANPUR (23 cases) and SINDHUPALCHOK (22 cases).

120 100 100 100 100 100 100 94 92 91 86 83 80 75 73 Reporting Rate 67 61 60 40 20 Sudurpashchim togi Madhest **Karra**li Bagmati Gandaki Reporting Rate Reporting Rate on Time

Province Reporting Status (Week 1, 2025)

Acknowledgement: The Epidemiology and Disease Control Division (EDCD) highly acknowledges the contribution from all the sentinel sites, medical recorders, EWARS focal persons, rapid response team members and technical support from WHO and GIZ for preparation of this bulletin.

Note: This bulletin is also available at the EDCD website. Other information can also be accessed at the website <u>www.edcd.gov.np</u>. If you have difficulty reading this bulletin, you can access it <u>online</u>.