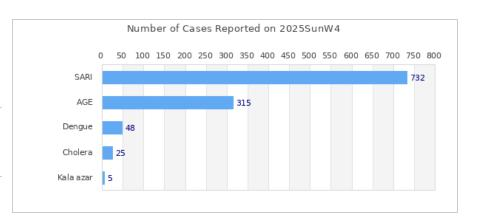


Highlights

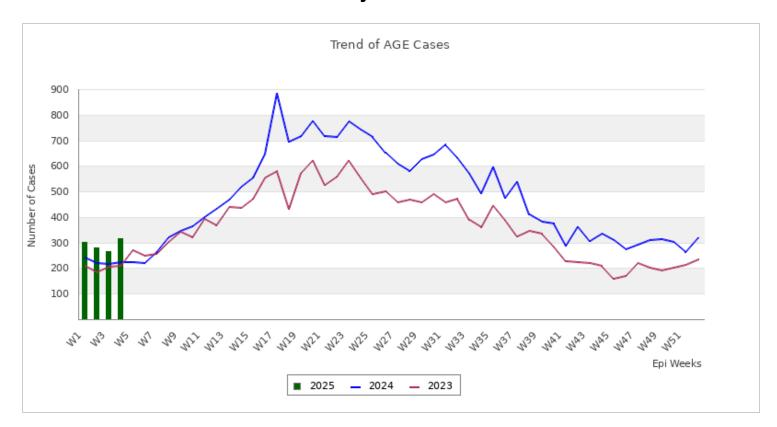
Among the reported diseases, **SARI** is the leading cause of morbidity in Week 4 with **732** (probable/suspect/confirm) reported cases.

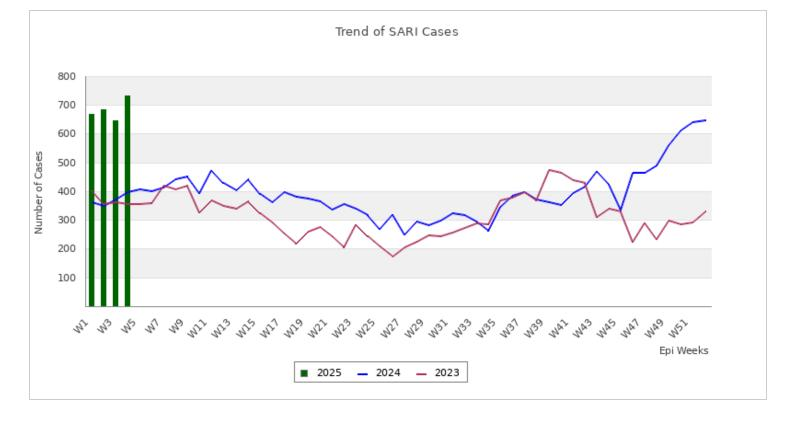
Overall reporting rate of Week 4 is **97.8%** with 131 out of 134 sentinel sites reporting to EWARS.



This bulletin includes data since January 2022 till date, including comparison of the same period last two year. In May 2019, 36 new sentinel sites (including public hospitals, private hospitals, and medical colleges) were added and was gradually oriented and started reporting. Recently, in November 2024, 17 reporting sites selected from all the provices of Nepal were upgraded to sentinel sites, thus the number of sentinel sites are increasing. The current number of sentinel sites is 134.

Trend of Outbreak Prone Diseases/Syndromes





Comparative Analysis by Disease/Syndrome (Week 4, 2025)

Disease (Probable/Suspect/Confir	Week 3, 2025 (Previous m) Week)	Week 4, 2025 (This Week)	Change in No. of Cases	n	Week 4, 2024 (Last Year Same Week)
AGE	266	315	49	•	222
SARI	647	732	85	•	396
Cholera	6	25	19	•	0
Malaria	1	0	-1	•	0
Dengue	64	48	-16	•	65
Kala azar	3	5	2	•	1
Scrub Typhus	91	101	10	•	68
Enteric Fever	41	53	12	•	31
Influenza Like Illness	236	396	160	•	102
- Increase in number of cases	- Doorooso in number of		- No change in number of cases		

[■] Increase in number of cases

Summary Observation

Most of the **AGE** cases were reported from KATHMANDU (23 cases), KAILALI (17 cases), BHAKTAPUR (14 cases), PARSA (13 cases) and ILAM (12 cases).

Most of the **SARI** cases were reported from KATHMANDU (87 cases), SUNSARI (57 cases), MORANG (49 cases), RUPANDEHI (35 cases) and KAILALI (31 cases).

Most of the **Cholera** cases were reported from DOTI (7 cases), PARBAT (7 cases), RUPANDEHI (2 cases), DHANKUTA (2 cases) and BHOJPUR (2 cases).

Most of the **Dengue** cases were reported from KATHMANDU (9 cases), KASKI (4 cases), CHITAWAN (3 cases), NUWAKOT (3 cases) and SUNSARI (3 cases).

Decrease in number of cases

No change in number of cases

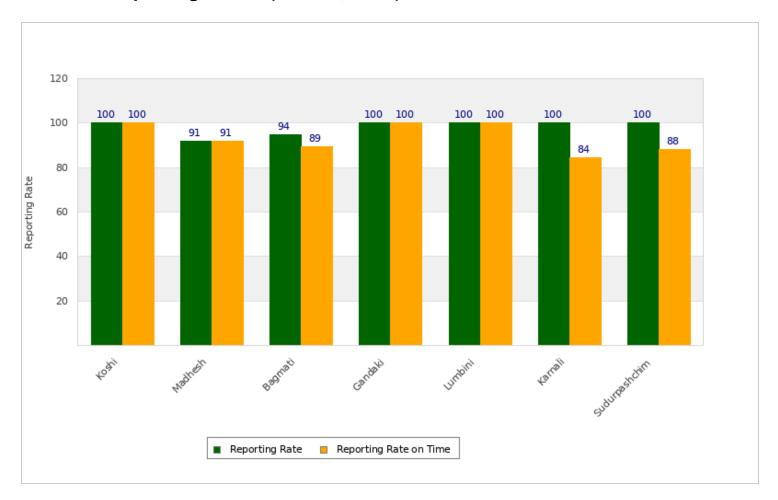
Most of the **Kala azar** cases were reported from DADELDHURA (1 case), KALIKOT (1 case), BARDIYA (1 case), PYUTHAN (1 case) and TAPLEJUNG (1 case).

Most of the **Scrub Typhus** cases were reported from DANG (12 cases), ROLPA (8 cases), CHITAWAN (7 cases), DADELDHURA (5 cases) and RUPANDEHI (5 cases).

Most of the **Enteric Fever** cases were reported from ROLPA (7 cases), JHAPA (6 cases), MORANG (5 cases), KASKI (3 cases) and SARLAHI (3 cases).

Most of the **Influenza Like Illness** cases were reported from BHAKTAPUR (71 cases), BAITADI (58 cases), SINDHUPALCHOK (45 cases), ACHHAM (41 cases) and KAILALI (38 cases).

Province Reporting Status (Week 4, 2025)



Acknowledgement: The Epidemiology and Disease Control Division (EDCD) highly acknowledges the contribution from all the sentinel sites, medical recorders, EWARS focal persons, rapid response team members and technical support from WHO and GIZ for preparation of this bulletin.

Note: This bulletin is also available at the EDCD website. Other information can also be accessed at the website wwwedcd.gov.np. If you have difficulty reading this bulletin, you can access it online.