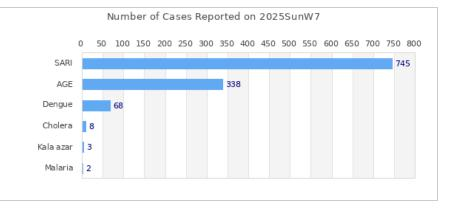


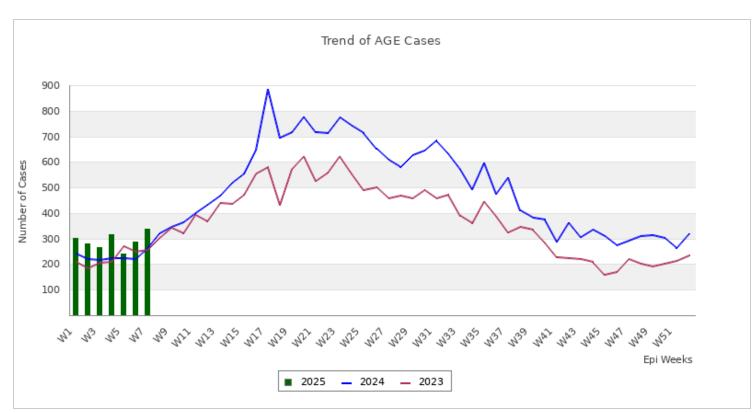
Highlights

Among the reported diseases, **Influenza Like Illness** is the leading cause of morbidity in Week 7 with **776** (probable/suspect/confirm) reported cases.

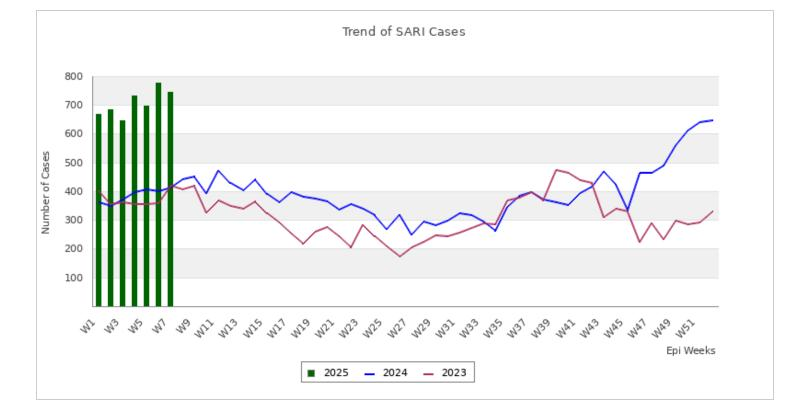
Overall reporting rate of Week 7 is **97.8%** with 131 out of 134 sentinel sites reporting to EWARS.



This bulletin includes data since January 2022 till date, including comparison of the same period last two year. In May 2019, 36 new sentinel sites (including public hospitals, private hospitals, and medical colleges) were added and was gradually oriented and started reporting. Recently, in November 2024, 17 reporting sites selected from all the provices of Nepal were upgraded to sentinel sites, thus the number of sentinel sites are increasing. The current number of sentinel sites is 134.



Trend of Outbreak Prone Diseases/Syndromes



Comparative Analysis by Disease/Syndrome (Week 7, 2025)

| Disease (Probable/Suspect/Confirm) | Week 6, 2025 (Previous Week) | Week 7, 2025 (This Week) | Change i No. of Cases | in | Week 7, 2024 (Last Year Same Week) |
|---------------------------------------|------------------------------------|--------------------------------|------------------------------|----|--|
| AGE | 287 | 338 | 51 | • | 261 |
| SARI | 778 | 745 | -33 | | 414 |
| Cholera | 5 | 8 | 3 | | 0 |
| Malaria | 2 | 2 | 0 | | 0 |
| Dengue | 59 | 68 | 9 | | 40 |
| Kala azar | 1 | 3 | 2 | | 6 |
| Scrub Typhus | 113 | 120 | 7 | | 46 |
| Enteric Fever | 54 | 47 | -7 | | 56 |
| Influenza Like Illness | 443 | 776 | 333 | | 140 |
| Increase in number of cases | Decrease in number of cases | | No change in number of cases | | |

Increase in number of cases
Decrease in number of cases

No change in number of cases

Summary Observation

Most of the **AGE** cases were reported from KATHMANDU (34 cases), PARSA (27 cases), KAILALI (18 cases), RUKUM WEST (15 cases) and MAHOTTARI (14 cases).

Most of the **SARI** cases were reported from KATHMANDU (107 cases), RUPANDEHI (55 cases), MORANG (47 cases), SUNSARI (46 cases) and BAITADI (34 cases).

Most of the **Cholera** cases were reported from BHOJPUR (4 cases), BAGLUNG (2 cases), ACHHAM (1 case) and KHOTANG (1 case).

Malaria case(s) were reported from NAWALPARASI EAST (1 case) and KASKI (1 case).

Most of the **Dengue** cases were reported from KATHMANDU (11 cases), KASKI (6 cases), PALPA (4 cases), LALITPUR (3 cases) and SUNSARI (3 cases).

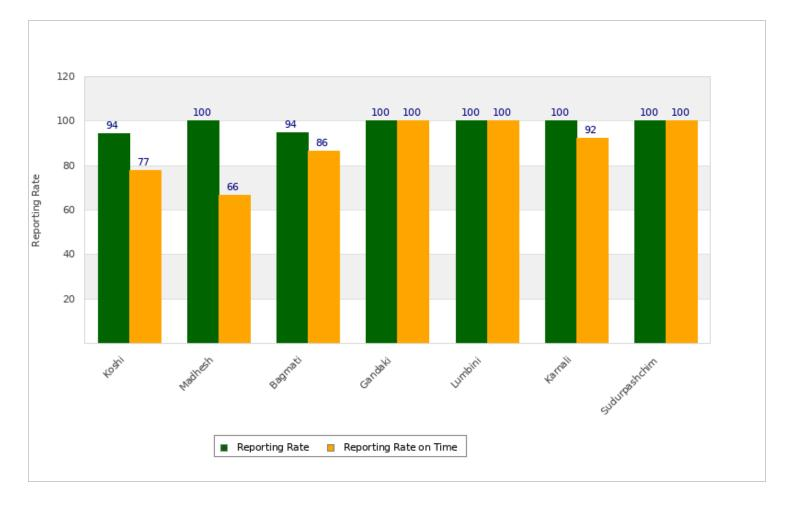
Most of the **Kala azar** cases were reported from DOTI (1 case), MAKWANPUR (1 case) and PANCHTHAR (1 case).

Most of the **Scrub Typhus** cases were reported from LAMJUNG (9 cases), DANG (9 cases), CHITAWAN (9 cases), SURKHET (7 cases) and SINDHULI (7 cases).

Most of the **Enteric Fever** cases were reported from PARSA (5 cases), MAHOTTARI (5 cases), PALPA (4 cases), RAUTAHAT (3 cases) and JHAPA (3 cases).

Most of the **Influenza Like Illness** cases were reported from SOLUKHUMBU (154 cases), KAILALI (146 cases), SINDHUPALCHOK (89 cases), BHAKTAPUR (84 cases) and BAITADI (70 cases).

Province Reporting Status (Week 7, 2025)



Acknowledgement: The Epidemiology and Disease Control Division (EDCD) highly acknowledges the contribution from all the sentinel sites, medical recorders, EWARS focal persons, rapid response team members and technical support from WHO and GIZ for preparation of this bulletin.

Note: This bulletin is also available at the EDCD website. Other information can also be accessed at the website <u>www.edcd.gov.np</u>. If you have difficulty reading this bulletin, you can access it <u>online</u>.