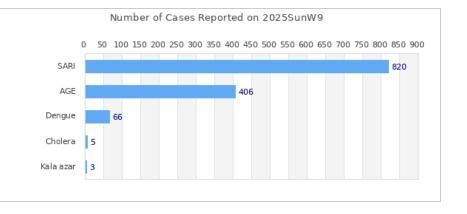


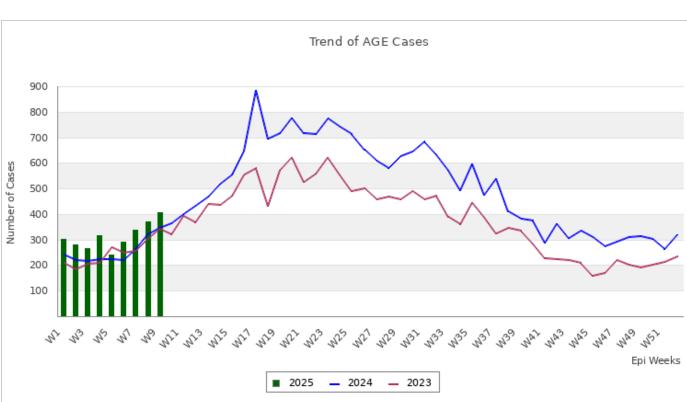
Highlights

Among the reported diseases, **SARI** is the leading cause of morbidity in Week 9 with **820 (probable/suspect/confirm)** reported cases.

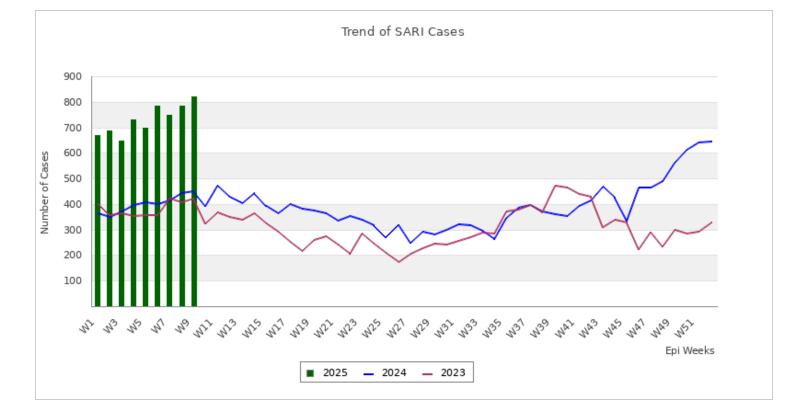
Overall reporting rate of Week 9 is **97.0%** with 130 out of 134 sentinel sites reporting to EWARS.



This bulletin includes data since January 2022 till date, including comparison of the same period last two year. In May 2019, 36 new sentinel sites (including public hospitals, private hospitals, and medical colleges) were added and was gradually oriented and started reporting. Recently, in November 2024, 17 reporting sites selected from all the provices of Nepal were upgraded to sentinel sites, thus the number of sentinel sites are increasing. The current number of sentinel sites is 134.



Trend of Outbreak Prone Diseases/Syndromes



Comparative Analysis by Disease/Syndrome (Week 9, 2025)

Disease (Probable/Suspect/Confirm)	Week 8, 2025 (Previous Week)	Week 9, 2025 (This Week)	Change i No. of Cases	n	Week 9, 2024 (Last Year Same Week)
AGE	370	406	36	•	346
SARI	783	820	37	•	451
Cholera	4	5	1		0
Malaria	1	0	-1		0
Dengue	60	66	6		49
Kala azar	10	3	-7	•	2
Scrub Typhus	136	95	-41	•	76
Enteric Fever	91	74	-17	•	68
Influenza Like Illness	571	604	33		157
Increase in number of cases	Decrease in number of cases		No change in number of cases		mber of cases

Increase in number of cases
Decrease in number of cases

No change in number of cases

Summary Observation

Most of the **AGE** cases were reported from KATHMANDU (30 cases), RUKUM WEST (25 cases), KAILALI (23 cases), PARSA (23 cases) and SANKHUWASABHA (17 cases).

Most of the **SARI** cases were reported from KATHMANDU (113 cases), SUNSARI (61 cases), MORANG (51 cases), RUPANDEHI (49 cases) and KAILALI (34 cases).

Most of the **Cholera** cases were reported from BHOJPUR (2 cases), PARBAT (1 case), KHOTANG (1 case) and OKHALDHUNGA (1 case).

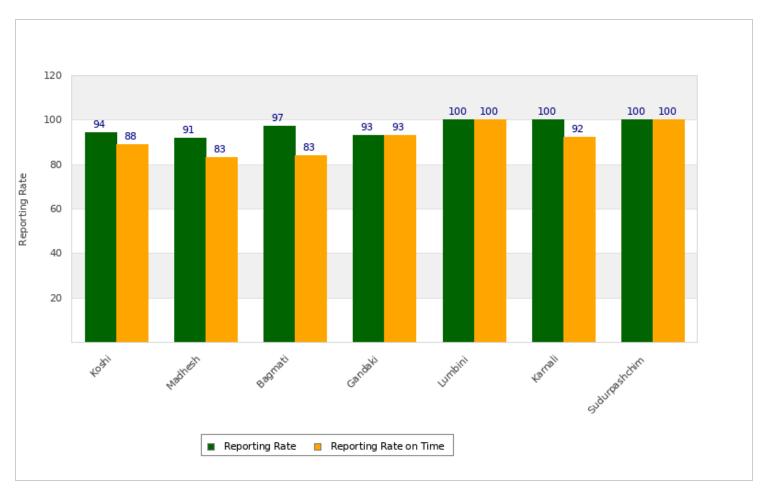
Most of the **Dengue** cases were reported from SUNSARI (7 cases), KAILALI (6 cases), CHITAWAN (6 cases), KATHMANDU (5 cases) and OKHALDHUNGA (4 cases).

Most of the Kala azar cases were reported from KAILALI (1 case), DOTI (1 case) and MORANG (1 case).

Most of the **Scrub Typhus** cases were reported from DOTI (8 cases), RUPANDEHI (8 cases), NAWALPARASI WEST (7 cases), CHITAWAN (7 cases) and OKHALDHUNGA (5 cases).

Most of the **Enteric Fever** cases were reported from KALIKOT (8 cases), SARLAHI (8 cases), JHAPA (8 cases), MORANG (5 cases) and OKHALDHUNGA (5 cases).

Most of the **Influenza Like Illness** cases were reported from KAILALI (134 cases), SOLUKHUMBU (85 cases), SINDHUPALCHOK (78 cases), BHAKTAPUR (64 cases) and ACHHAM (55 cases).



Province Reporting Status (Week 9, 2025)

Acknowledgement: The Epidemiology and Disease Control Division (EDCD) highly acknowledges the contribution from all the sentinel sites, medical recorders, EWARS focal persons, rapid response team members and technical support from WHO and GIZ for preparation of this bulletin.

Note: This bulletin is also available at the EDCD website. Other information can also be accessed at the website <u>www.edcd.gov.np</u>. If you have difficulty reading this bulletin, you can access it <u>online</u>.