

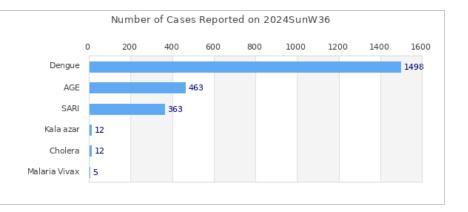
Ministry of Health and Population Department of Health Services Epidemiology and Disease Control Division

Highlights

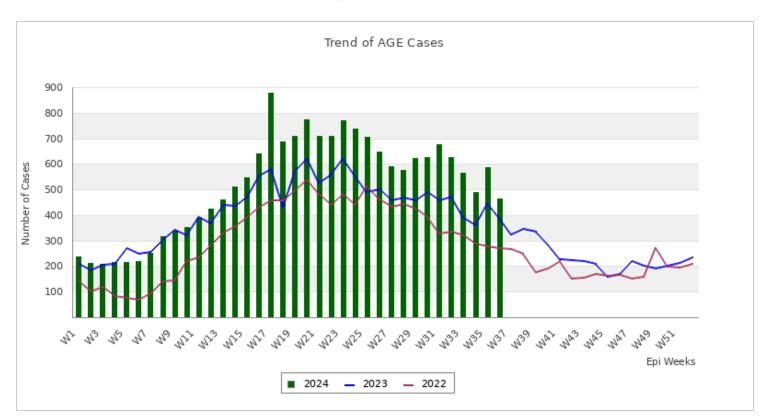
Among the reported diseases, **Dengue** is the leading cause of morbidity in Week 36 with **1498** reported cases.

Overall reporting rate of Week 36 is **99.1%** with 116 out of 117 sentinel sites reporting to EWARS.

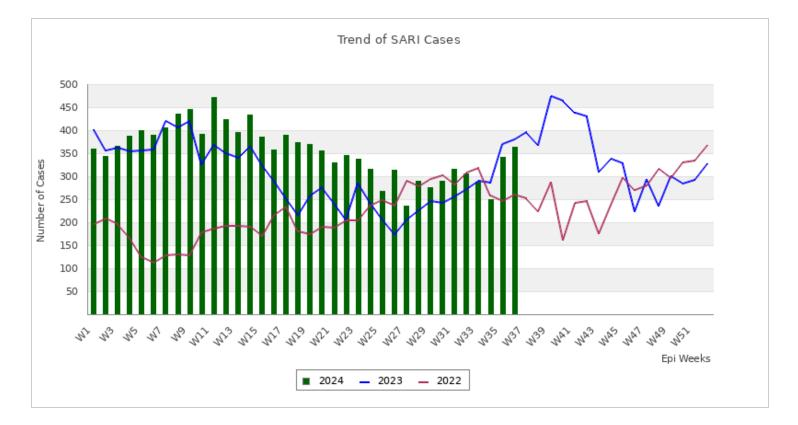
1003593 cases of Corona Virus disease (COVID-19) have been confirmed in Nepal, of which 991553 cases have been recovered so far.



This bulletin includes data since January 2022 till date, including comparison of the same period last two year. Since, May 2019, 36 new sentinel sites (including public hospitals, private hospitals, and medical colleges) were added and was gradually oriented and started reporting, thus increasing the number of reporting sites. The current number of sentinel sites is 118.



Trend of Outbreak Prone Diseases/Syndromes



Comparative Analysis by Disease/Syndrome (Week 36, 2024)

Disease	Week 35, 2024 (Previous Week)	Week 36, 2024 (This Week)	Change in No. of Cases	Week 36, 2023 (Last Year Same Week)	
AGE	588	463	-125 🔹	389	
SARI	342	363	21 🔹	379	
Cholera	20	12	-8 🔳	3	
Malaria Vivax	6	5	-1 🔹	1	
Malaria Falciparum	1	0	-1 🔹	1	
Dengue	1063	1498	435 🗖	1165	
Kala azar	13	12	-1 🔹	3	
Scrub Typhus	523	490	-33 🔹	294	
Enteric Fever	163	219	56 🗖	188	
Influenza Like Illness	124	200	76 -	155	
Increase in number of cases	s 🔹 Decrease i	Decrease in number of cases		No change in number of cases	

Decrease in number of cases

No change in number of cases

Summary Observation

Most of the AGE cases were reported from KATHMANDU (51 cases), BANKE (47 cases), LALITPUR (33 cases), BAJURA (17 cases) and KAPILBASTU (17 cases).

Most of the SARI cases were reported from KATHMANDU (41 cases), BAJURA (23 cases), KAILALI (19 cases), MORANG (19 cases) and SUNSARI (17 cases).

Most of the **Dengue** cases were reported from KASKI (348 cases), TANAHU (150 cases), KATHMANDU (136 cases), PARBAT (98 cases) and CHITAWAN (62 cases).

Most of the Malaria Vivax cases were reported from ACHHAM (2 cases), KANCHANPUR (1 case), BANKE (1 case) and PARSA (1 case).

Most of the **Kala azar** cases were reported from KATHMANDU (3 cases), PALPA (3 cases), DHANUSA (2 cases), KALIKOT (1 case) and JHAPA (1 case).

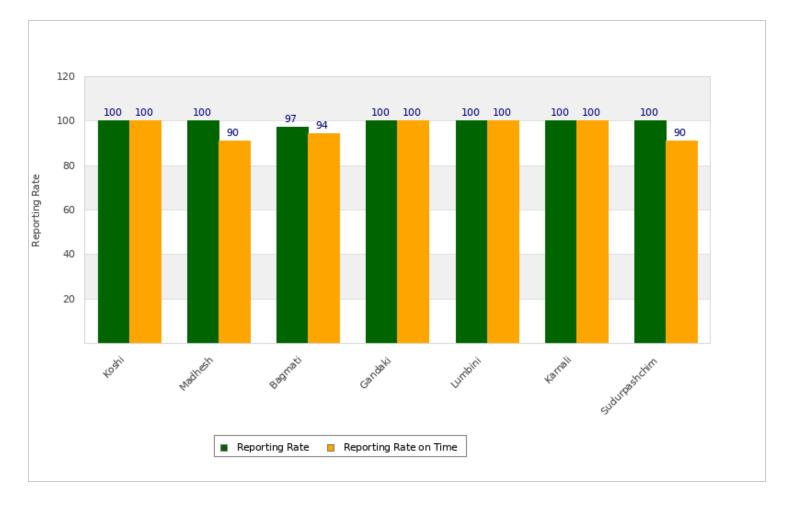
Most of the **Cholera** cases were reported from LALITPUR (2 cases), ROLPA (2 cases), KATHMANDU (2 cases), OKHALDHUNGA (2 cases) and ACHHAM (1 case).

Most of the **Scrub Typhus** cases were reported from BHOJPUR (31 cases), KAILALI (28 cases), DANG (26 cases), ACHHAM (21 cases) and PALPA (21 cases).

Most of the **Enteric Fever** cases were reported from DARCHULA (22 cases), KAILALI (20 cases), PARSA (20 cases), ROLPA (11 cases) and JHAPA (10 cases).

Most of the **Influenza Like Illness** cases were reported from BAITADI (48 cases), ACHHAM (46 cases), KAILALI (24 cases), RUKUM WEST (24 cases) and SINDHUPALCHOK (11 cases).

Province Reporting Status (Week 36, 2024)



Acknowledgement: The Epidemiology and Disease Control Division (EDCD) highly acknowledges the contribution from all the sentinel sites, medical recorders, EWARS focal persons, rapid response team members and technical support from WHO and GIZ for preparation of this bulletin.

Note: This bulletin is also available at the EDCD website. Other information can also be accessed at the website <u>www.edcd.gov.np</u>. If you have difficulty reading this bulletin, you can access it <u>online</u>.